SEASON 6 FINAL REPORT

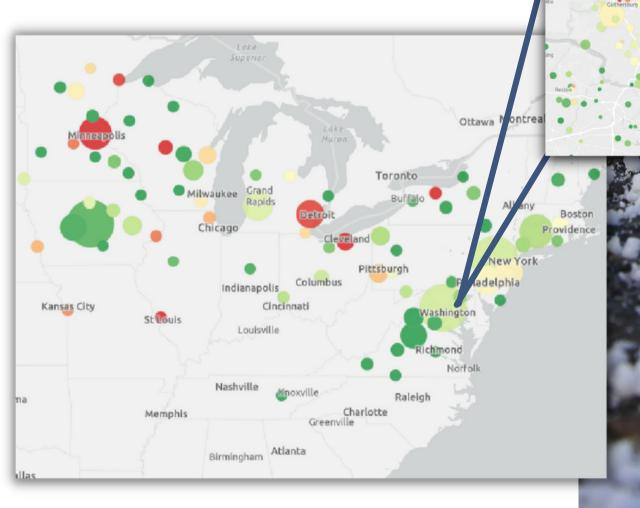
SALT SALT WALTON LEAGUE OF AMERICA



SALT WATCH 2022–2023 SEASON

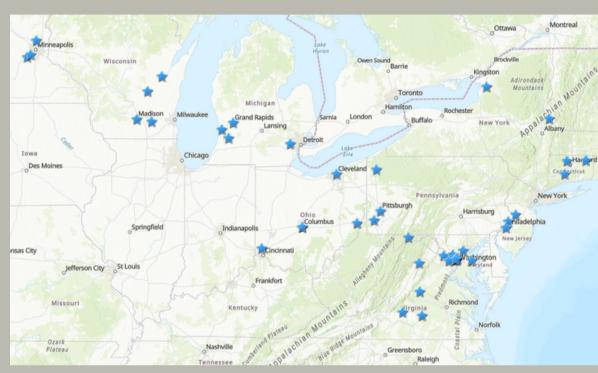
In the 2022-2023 Salt Watch season, we distributed over **4,200 Salt Watch Kits** and pulled in over **5,200 Salt Watch readings**, with results still coming in! This winter was more mild than the 2021-2022 season, so many regions reported lower chloride levels and reduced salt application. However, many chloride readings were still over 100 ppm – meaning we are still seeing elevated chloride levels across the country.

To view the new season's Salt Watch Map (updated weekly), visit <u>www.iwla.org/saltwatchresults</u>.



Washington

SALT WATCH KEY PARTNERS



Salt Watch would not be a success without the hard work, dedication, and collaboration from our partners! With **43 official partners** and over 440 more participating organizations, we depend on groups to pick up the Salt Watch program. Schools and teachers have added Salt Watch to their curriculum, watershed groups have added it to their monitoring programs, and others are using Salt Watch to start monitoring for the very first time! Check out the above map to see more of our key partners across the country, from government agencies to school groups. This map is not comprehensive, and we are adding new partners every day! View the interactive Salt Watch Partner Map here: <u>https://arcg.is/01r8rD</u>

We'd also like to thank the Chesapeake Bay Trust, Izaak Walton League of America Endowment, Chesapeake Bay Restoration Fund, and many individual donors that make Salt Watch a success.

To get your organization involved in Salt Watch, please email us at **saltwatcheiwla.org**





Salt Watchers who go above and beyond with their efforts can be nominated by their peers and awarded the "Salt Watcher of the Month" title by Clean Water Program Staff. Read more about them at https://www.iwla.org/water/stream-monitoring/salt-watch/results/2022-23-findings.



Kaitlyn Royal (PA) is a junior at Allegheny College, PA, double majoring in Biology and Environmental Science & Sustainability and minoring in Education. Kaitlyn has become part of the Salt Watch Community through her work with Creek Connections, a watershed-based educational outreach program at Allegheny College, providing environmental education to local middle schools and high schools.



Amy Ulland (VA) became the Stream Monitoring Program Coordinator at Loudoun Wildlife (Virginia) in 2020. She established a Salt Watch partnership with Izaak Walton League last year, with 9 volunteers collecting over 100 chloride data points from 14 stream sites. Encouraged by this success, she worked with several members of the Loudoun Wildlife Stream Team to expand the program. She is now coordinating the efforts of 38 Salt Watch volunteers (including adults, teenagers, and families) who are monitoring 50 stream sites across Loudoun County, VA. Amy is also a Save Our Streams certified monitor and trainer.

Salt Watchers of the Month



Gary Be He mon spills an proper of of Acco while re

Gary Bangs (VA) has been a consistent monitor since Season 4 of Salt Watch. He monitors waterways for road salt pollution and keeps an eye out for road salt spills and improperly stored salt piles, making sure they are reported to the proper authorities. Gary lives in northern Virginia and and volunteers with Friends of Accotink Creek. You can often find Gary walking his dog along Accotink Creek while rescuing trees from invasive vines and picking up litter.



Emily and Rebecca (MA) are both former Coordinators at the Izaak Walton League and have been involved in Salt Watch from its infancy. They both continue to contribute to the program by monitoring for chloride and even meeting up and doing a tabling event for Salt Watch in Boston, Massachusetts!





<u>Marialuna Schreiner Cintrón</u> (KS) is a high school senior in Kansas. Marialuna first started road salt research and advocacy her sophomore year, and ever since has been researching road salt online; talking with city officials and scientists about obstacles and solutions to chloride toxicity in Kansas City, MO's waterways; and taking chloride samples with Salt Watch's chloride test strips. An avid Salt Watcher, Marialuna looks forward to working with the environment as a career.

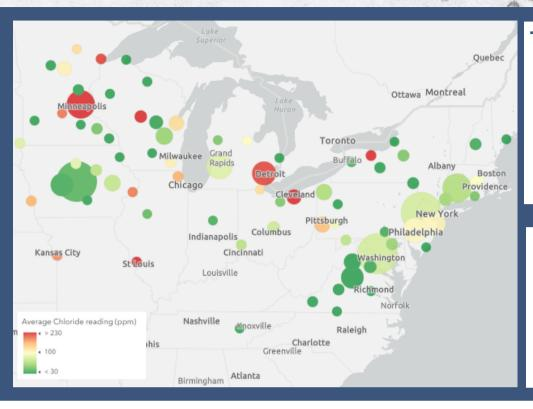


Gregg Thompson (MN) has been a Bush Lake Chapter member since around 2000 and a Chapter board member for around 18 years. Gregg works as a Watershed Specialist for a neighboring city. He has worked in environmental protection planning for around 25 years and everyday sees the impacts of pollutants (like chlorides) on waterbodies. Gregg has been a phenomenal asset to Salt Watch and has even tabled for the program during festivals! *Photo of Gregg's salt sampling helpers: daughter, Adie (11 yo), in foreground, and son, Luca (9 yo), in background.*



Brett Lorenzen (NY) describes himself as a recovering lawyer and a non-profit executive, currently splitting his time between being a consultant and a hunting/fishing guide. He is a volunteer for the Friends of the Upper Delaware River (FUDR) in New York and has been essential for FUDR's Salt Watch success from figuring out potential monitoring locations to collecting samples, rain, or shine!

NATIONWIDE



Total Chloride Results: 5,543 Excellent (0-30ppm): 30% Good (31-100ppm): 46% Poor (101-230ppm): 17% Toxic (231+ppm): 7%

Official Partners: 43 Participating Orgs: 443 Number of Volunteers: 1,198 Sample Locations: 2,330

Even with less snow and ice accumulation in many regions across the country, our dedicated Salt Watchers have been reporting data year-round!

This year, we made the transition from "Winter Salt Watch" to "Salt Watch." The transition comes with the need to monitor for chloride pollution in waterways year-round. The program has also grown beyond just a winter monitoring program. As we've learned from some of our Partners' data reports in Connecticut and Philadelphia, chloride levels can be elevated in the summer and fall (indicating possible groundwater contamination) and can even spike during drought events.

As chloride persists, our monitoring efforts do too.

Thank you for being part of the solution.



CONNECTICUT

Hartford

Meriden

Nallingford

Total Chloride Results: 297 Excellent (0-30ppm): **37%** Good (31-100ppm): **50%** Poor (101-230ppm): **10%** Toxic (231+ppm): **3%**

> Connecticut Partners:



coalition for a **SUSTAINABLE CHESHIRE**



Hartford County 137 Total Results Excellent: 28% Good: 48% Poor: 19% Toxic: 5%

Plainfield

Hartford

ethersfield

Cheshire 42 Total Results Excellent: 33% Good: 62% Poor: 5% Toxic: 0%

New Milford

Waterbury

ugatuck

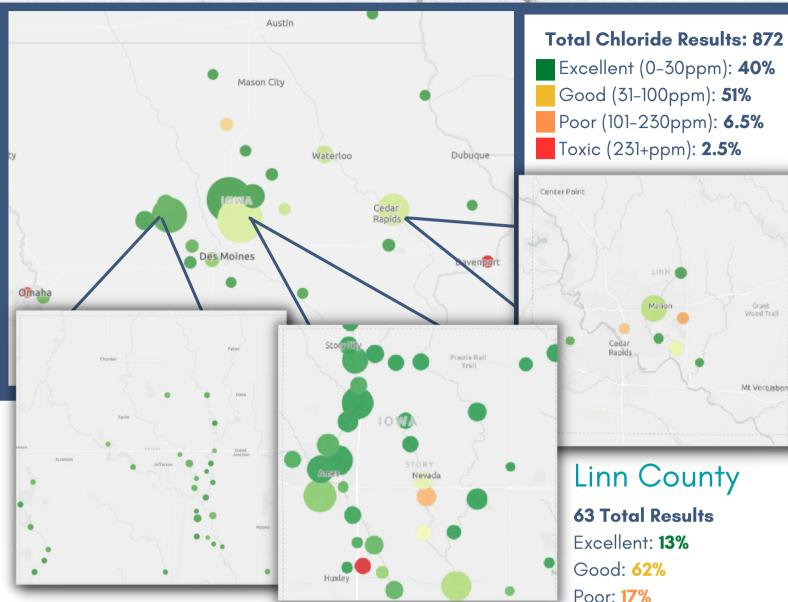
Participating Orgs: 14

Farmington River Watershed Association

East

The Farmington River Watershed Association (FRWA) received grant funding to conduct chloride monitoring in the watershed for the summer of 2022, which allowed for yearround monitoring. Since the watershed was in a severe drought during the summer, low baseflow of waterways resulted in chloride levels that were higher in the summer than the winter! FRWA looks forward to continuing Salt Watch year-round to monitor locations long-term and to develop best management practices to reduce salt pollution.

IOWA



Story County

540 Total Results

Excellent: 48%

Good: 43%

Poor: 6%

Toxic: 3%

Greene County

118 Total Results Excellent: 8% Good: 92% Poor: 0% Toxic: 0%

In the News:



Times. Davenport tests effort to reduce salt on winter roads

> Organization monitoring excess road salt in waterways

Participating Orgs: 13

Grant Wood Trail

Thanks to the work of groups like Story County Conservation monitoring throughout the summer, lowa led the way for most of the year with data submissions!

Toxic: 8%



7

MARYLAND

Frederic

Germantown

Westminster

Hill

Hagerstown

artinsbur

Total Chloride Results: 617 Excellent (0-30ppm): **9%** Good (31-100ppm): **55%** Poor (101-230ppm): **33%** Toxic (231+ppm): **3%**

> Maryland Partners:



Participating Orgs: 74

New Partners:

We welcomed four new Partners in Maryland this year! We're happy to welcome Frostburg State University, Rock Creek Conservancy, Muddy Branch Alliance, and Patapsco Heritage Greenway.



Montgomery County

473 Total Results Excellent: **4%** Good: **50%** Poor: **42%** Toxic: **4%**

Applicator Training

Maryland Department of the Environment (MDE) is launching a pilot training and certification program for road salt applicators. Salt Watch set this path in motion with our Gaithersburg applicator training and we played a role in the development of MDE's certification program!

Toxic: **1%**

Excellent: 1%

Good: 47%

Poor: 51%

Gaithersburg

170 Total Results

Baltimor

Salt Reduction Bill in Maryland


A bill was submitted in Maryland to require contracted "for hire" salt applicators to take a road salt training and certification program to learn about equipment calibration and road salt best practices. Unfortunately, the bill did not make it out of committee. However, this bill was a big step for Maryland and we can't wait to see what next year brings!

GAITHERSBURG SALT WATCH

This year was our second being funded for a focused Salt Watch program in one community with Gaithersburg Salt Watch. It has been a great opportunity for us to learn and apply what we've learned to better help partners across the country make meaningful change in their own communities.

Staff has participated in community events, like farmers markets and a Salt Watch hike--giving out Salt Watch kits and information about chloride runoff to community members. **Over 150 Salt Watch Kits** this season have gone out to school groups and residents in Gaithersburg. We also held our first applicator training for commercial salt applicators to learn how to properly apply road salt on sidewalks and parking lots while becoming "Smart Salt Certified."

Learn more about Gaithersburg Salt Watch at <u>www.saltwatchgaithersburg.org</u>. Special thanks to the Chesapeake Bay Trust in partnership with the City of Gaithersburg for funding this project.





Chesapeake Bay Trust

MOCO SALT WATCH

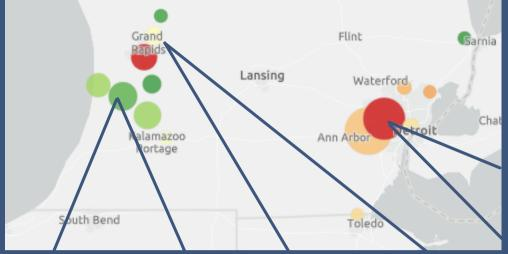
This year was our first being funded for a focused Salt Watch program across Montgomery County (MoCo), Maryland. It has been a great opportunity for us to work with new partners and groups across the county interested in reducing road salt pollution. We want to see what we can learn from Montgomery County to help partners across the country make meaningful change in their own communities.

Staff has participated in community events, like farmers markets and festivals, giving out Salt Watch kits and information about chloride runoff to community members. We have even translated our informational materials and Kits to Spanish to reach additional groups. Over 400 Salt Watch Kits this season have gone out to school groups and residents in MoCo. Learn more about MoCo Salt Watch at www.saltwatchmoco.org. Special thanks to the Chesapeake Bay Trust in partnership with the Montgomery County DEP for funding this project.



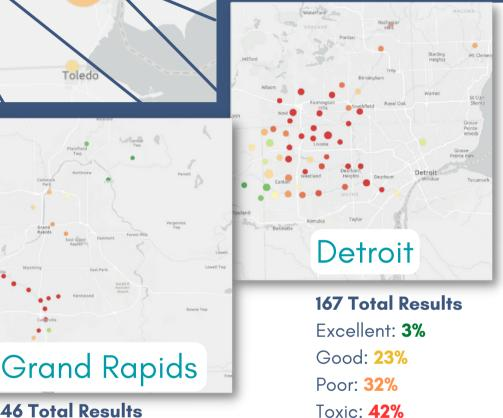


MICHIGAN-



Byron O

Total Chloride Results: 336 Excellent (0-30ppm): 9% Good (31-100ppm): 43% Poor (101-230ppm): 21% Toxic (231+ppm): 27%



Participating Orgs: 27 **Michigan Partners:**

Careerline Tech Center

Environmental Field Studies





LOWER GRAND RIVER

In the News:

Allegan Co.

112 Total Results

Excellent: 17%

Good: 82%

Poor: 1%

Toxic: 0%

Lake Holland

Volunteers find high road salt levels SPARTANNEWSROOM in Michigan waterways

46 Total Results

Excellent: 7%

Good: 17%

Poor: 30%

Toxic: 46%



Volunteers find high road salt **GREAT LAKES ECHO** levels in Michigan waterways

CityPULSE Volunteers find high road salt levels in Michigan waterways

NEWS ADVOCATE Volunteers find high road salt levels in Michigan waterways

MINNESOTA

Grand Forks

Total Chloride Results: 332 Excellent (0-30ppm): **37%** Good (31-100ppm): **21%** Poor (101-230ppm): **17%** Toxic (231+ppm): **25%**

> Participating Orgs: 30

Minnesota Partners:






New Partner

We're excited to add the Carver County Water Management Organization as an Official Salt Watch Partner this year!

Twin Cities 205 Total Results Excellent: 20% Good: 24% Poor: 21% Toxic: 35%

Bill in Minnesota

A bill was submitted in Minnesota to offer free limited liability protection to road salt applicators who pass an applicator training program use best practices. Unfortunately, work on the bill was paused in 2023, so it did not pass. The bill's sponsor plans to work on the bill over the interim and bring it back next year!



Science Fair Project One of our Salt Watchers used Salt Watch as part of his 5th grade science fair project!

NEW JERSEY

Parsippany

Elizab

Toms.

ison

Trento

hiladelphia

erson Yonkers

Long B

York

Total Chloride Results: 1,030 Excellent (0-30ppm): 18% Good (31-100ppm): 54% Poor (101-230ppm): 23% Toxic (231+ppm): 15%

Sussex Co.

269 Total Results

Excellent: 15%

Good: 46%

Poor: **34%** Toxic: **5%**

Labora Aph Miled Frestaan Cater Cate

Hunterdon Co. 285 Total Results Excellent: 20% Good: 60% Poor: 18% Toxic: 2%

Susses

Hambu

Franklin

Ogdensburg

New Jersey Partner:



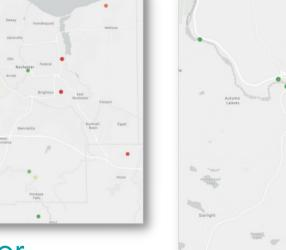
New Jersey Watershed Watch Network

Thanks to our partner, New Jersey Watershed Watch Network, New Jersey had the highest number of data submissions out of any state!

Participating Orgs: 8

NEW YORK

Peterborough Kingston Belleville **Total Chloride Results: 82** Excellent (0-30ppm): 64% rkham Good (31-100ppm): 23% onto Poor (101-230ppm): 7% Toxic (231+ppm): **6%** Sh hester atharines Utica Syracuse Buffalo Albany Jefferson County New York Soil & Water Conservation District **Partners:** WTCC Binghamton Participating Orgs: 20 Scranton



Hancock 20 Total Results Excellent: 90% Good: 10% Poor: 0%

Toxic: 0%

Rochester

12 Total Results

Excellent: 8%

Good: **33%**

Poor: 17%

Toxic: **42%**

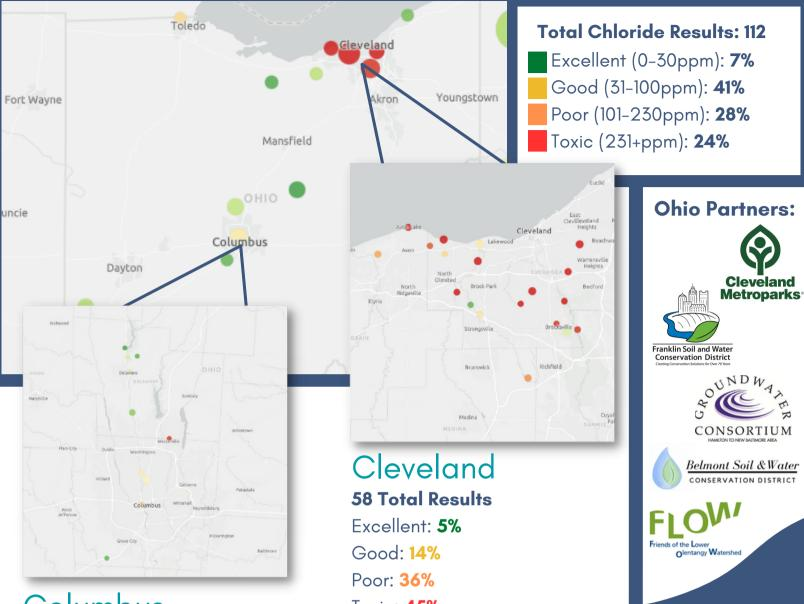
In the News:

ROCHESTER FIRST.COM 'Salt Watch' program seeking Citizen Scientists in Rochester

We've had increased engagement in New York this year!

Thanks to a news broadcast in Rochester and an increase of participating organizations monitoring with Salt Watch for the first time, New York is becoming more engaged in monitoring for road salt pollution!

OHIO



Columbus **28 Total Results**

Excellent: 0% Good: 68% Poor: 28.5% Toxic: 3.5%

Participating Orgs: 10

Toxic: 45%

New Official Partners

We're excited to have new Official Salt Watch Partners in Ohio this year! We've already had a lot of involvement in Cleveland already and are excited to see where Season of Salt Watch 7 takes us!

Many of our Ohio Partners have big ideas for the upcoming season and will officially kick off in Fall 2023. We're thankful for their partnership and look forward to learning more about chloride levels in waterways throughout Ohio and helping communities become more mindful in their road salting practices.

PENNSYLVANIA

Ere Binghamtor Scavon Pittsburgh Bittsburgh Bittsburgh

Pittsburgh 82 Total Results

Excellent: **33%** Good: **37%** Poor: **19%** Toxic: **11%**

> Salt Watch at the Lehigh Valley Watershed Association Conference.

> > LehighValley News.com

Meadville 76 Total Results Excellent: 16% Good: 74% Poor: 7% Toxic: 4%


Happenings in PA

Allegheny College's Creek Connections engaged school students throughout Crawford County and some students presented their findings in the Creek Connections Student research Symposium! (Photo: Right)

'Hold the salt': How the road treatment impacts the Lehigh Valley year-round

Total Chloride Results: 329 Excellent (0-30ppm): **21%** Good (31-100ppm): **49%** Poor (101-230ppm): **25%** Toxic (231+ppm): **5%**

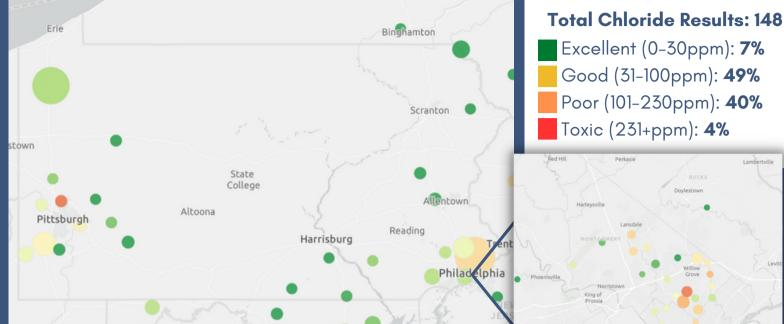
> Pennsylvania Partners:



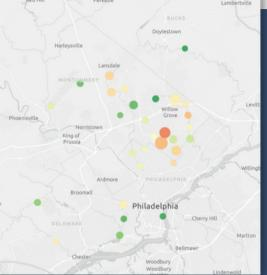
Participating Orgs: 80



PHILADELPHIA, PENNSYLVANIA



Excellent (0-30ppm): 7% Good (31-100ppm): **49%** Poor (101-230ppm): 40% Toxic (231+ppm): 4%



Monitoring Blitz

Pennypack Ecological Restoration Trust and Tookany/Tacony-Frankford Watershed have been actively collecting Salt Watch readings, starting conversations with stakeholders, and advocating for smarter salting practices in their region. TTF Watershed even hosted two chloride blitzes in 2022, where volunteers collected many samples across a geographic region in one day to get a better picture of the watershed's health. You can read the report of the blitzes here!



tch Date:09/13/2022 Reading: 2.8 Rock Creek at Curtis Arboretum. Huge rainfall overnight. This may possibly be our lowest reading ever at this site.

Partner **Highlights**





FOUR

A problem across the world ible freshwater pollutant - salt creased at least 2-4 times in the



Salt is a problem in the Tooka Tacony/Frankford watershed

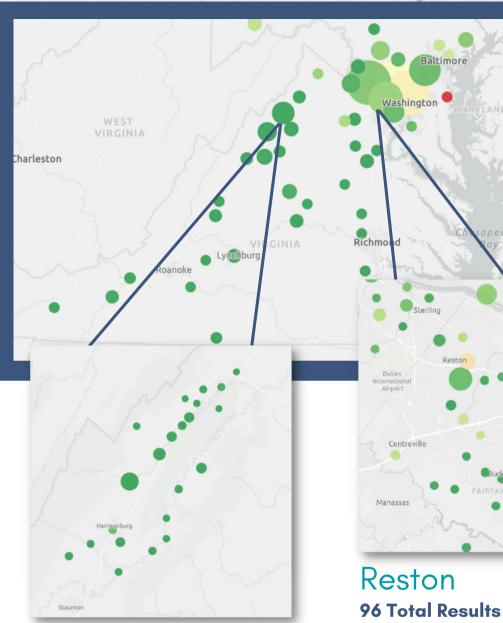
11,000+ TONS

30+ TONS PER DAY

Year-Round Monitoring

One monitor in Philadelphia keeps finding high chloride levels year-round (usually at or over 200ppm)! The lowest levels of the season were 81ppm. Groundwater contamination in the region from over salting events, uncovered salt piles, and other sources are likely causes of the excess chloride.

VIRGINIA



North Fork Shenandoah

114 Total Results Excellent: 82% Good: 18% Poor: 0% Toxic: 0%

Participating Orgs: 58

Total Chloride Results: 485 Excellent (0-30ppm): 55% Good (31-100ppm): 42% Poor (101-230ppm): 2% Toxic (231+ppm): 1%

> Virginia Partners:



CLEAN VIRGINIA WATERWAYS Of Longwood University





School Engagement:

Wast

Alexa

Hybla Valley

Newington

Lorton

Excellent: 39%

Good: **52%**

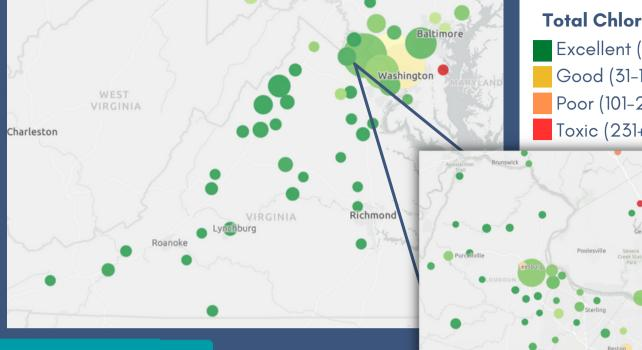
Poor: 7%

Toxic: 2%

This year, we have seen a remarkable number of school engagements in Virginia! A teacher at the Massanutten Regional Governor's School has his students monitoring 40 sites near their school and communities with some help from our Partners at Friends of the North Fork!

We also had a student do a Salt Watch study as part of a Youth Conservation Leadership Institute project!

LOUDOUN COUNTY, VIRGINIA



Total Chloride Results: 169 Excellent (0-30ppm): **32%** Good (31-100ppm): **65%** Poor (101-230ppm): **2%** Toxic (231+ppm): **1%**

Partner Highlight





Salt Watch Monitoring

From nine volunteers and fourteen sites to now over 50 sites monitored by around 40 volunteers, Loudoun Wildlife Conservancy has been making huge bounds in their monitoring program thanks to Amy Ulland's leadership in the voluntary position of Stream Monitoring Program Coordinator for Loudoun Wildlife.

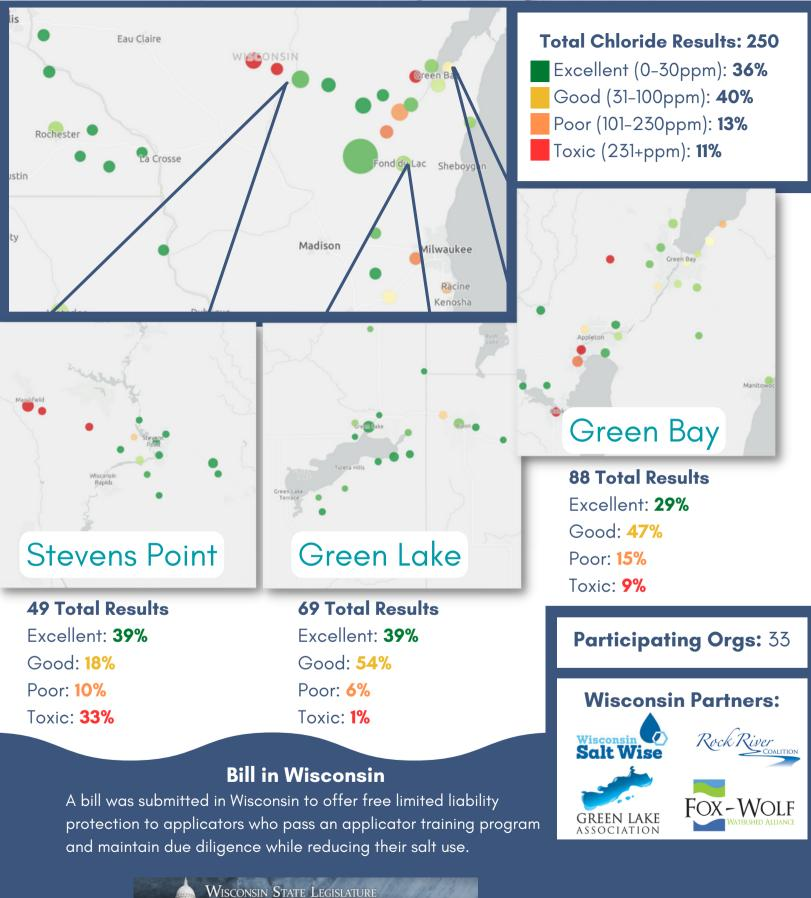
Loudoun Wildlife plans to use the chloride data collected to create future action by reaching out to businesses and HOA's nearby to sites with high chloride levels in hopes of educating them in smart salting practices while maintaining safety in the winter. Read more about <u>Amy's journey in her blog entry!</u>

Environmental Excellence Award

In April, Loudoun Wildlife Conservancy's Stream Monitoring Program was awarded an Environmental Excellence Award for demonstrating leadership on environmental issues. For Loudoun Wildlife, that meant conducting a year-long project focused on testing for *E.coli* contamination, informing the community about the contamination, and empowering the community to take action. <u>Read more about the project here!</u>



WISCONSIN



2023 SENATE BILL 52

NATE ASSEMBLY COMMITTEES SERVICE AGENCIES